

# U.S. Army Research, Development and Engineering Command





# TECHNOLOGY DRIVEN. WARFIGHTER FOCUSED. UWB Radiating Using Explosive Pulse Power from M4 Rifle

James E. Burke

Fuze & Precision, Armaments Technology Directorate, Picatinny Arsenal, NJ 07806-5000

**DISTRIBUTION STATEMENT A:** Distribution authorized unlimited.



# **Agenda**



- Objective
- Background
- **System Components**
- **Future Work**





#### **Objective**



- To develop a portable directed energy system or weapon
- Utilize M4 rifle and blank ammunition to increase explosive pulse power output
- Determine maximum standoff distances that UWB (Ultra wideband) pulse affects electronic devices under test
- Determine far field EMP (electromagnetic pulse) beam width and elevation





#### **Background**



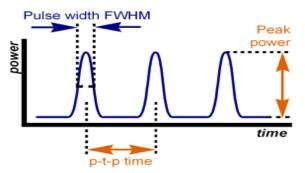
Most directed energy systems or weapons need to be towed

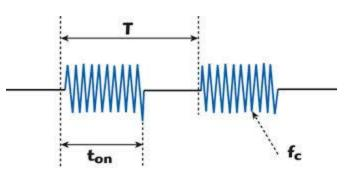






- Directed energy defeats electronic threats by high magnitude of coherent EMP or lower magnitude high rep rate coherent EMP.
- Bipolar RF (radio frequency) pulses and Gaussian pulses are commonly used in directed energy systems. This project is using Gaussian pulses.

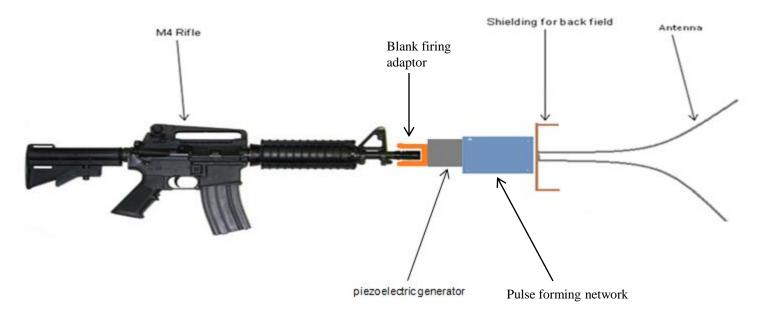

















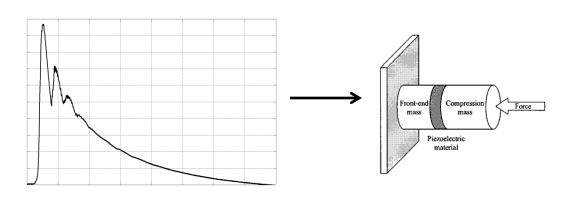
**UNCLASSIFIED// DISTRIBUTION STATEMENT A** 





- Blank Rounds used to exert force onto a linear piezoelectric generator or PEG
- Working with Noliac to fabricate custom PEG
- Calculated results using Noliac solid and stacked PEG on DTIC (Defense **Technical Information Center)**

$$W_e = \frac{V}{2} k_{33}^2 s_{33}^D P^2 \qquad C = \frac{\varepsilon_r \varepsilon_0 A n}{t} \qquad U = \sqrt{\frac{2W_e}{C}}$$

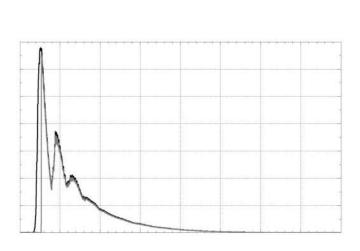




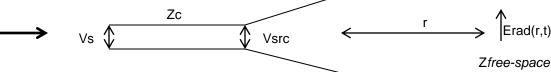




- Adding a spark gap to the output of the PEG as the pulse forming network.
- Spark gap will increase the rise time to sub-nanoseconds.
- TEM (transverse electromagnetic) horn antenna is used as the radiator for the **EMP**
- The back copper plate is for attenuation of back fields
- Transient calculations are used to determine the far field strength of the EMP







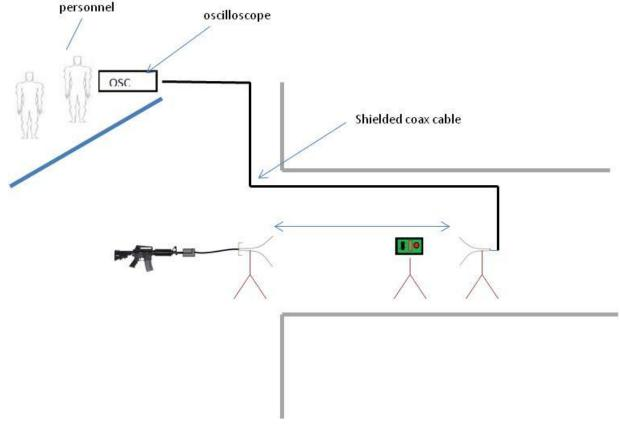
$$E_{rad} = \frac{h_{eff}}{2\pi cr} \left( \frac{Z_{fres-space}}{Z_c} \right) \left( \frac{dV_{src(t)}}{dt} \right)$$







- Two TEM horn will be used for field testing
- Electronics device in far field to determine disruption level to electronic threat.







#### **Future Work**



- In the process of conducting far field transient test at ARDEC facilities
- Improve design of TEM horn antenna for higher transient gain in the far field
- Collaborate with Noliac to develop solid or stacked PEG designs that will increase pulse power output
- Investigating performances with higher caliber blank ammunitions
- Government personnel can contact DTIC online Journal for calculated and measured results

